

Monthly Bulletin for Consumer Price Index and Inflation in Syria

Issue (6) - June 2023

Preface

The bulletin provides an independent assessment of consumer prices and the rate of inflation in all Syrian regions, based on a monthly survey of consumer prices carried out by the Syrian Center for Policy Research (SCPR) since October 2020. The SCPR had developed a methodology for building a price index based on components of the consumer basket, weighting, and market selection (See SCPR's Consumer Price Index in Syria)

This bulletin presents the findings of the monthly consumer price survey and the changes in the Consumer Price Index (CPI) for **June 2023** (with 2021 as the base year) broken down by region and the major consumption groups. Based on the CPI changes, the bulletin provides an estimate of the cost of living and poverty lines at the local level in all Syrian regions.

Contents

| Pref | ace | . 1 |
|------|-------------------------------|-----|
| List | of Tables | . 3 |
| Tab | le of Figures | . 3 |
| Acro | onyms and Abbreviations | . 4 |
| 1. | Inflation in Syria, June 2023 | . 5 |
| 2. | Inflation by Governorate | . 6 |
| 3. | Contributors to Inflation | . 9 |
| 4. | Wages in Syria, June 2023 | 11 |
| App | endix | 14 |

List of Tables

| Table (1): Monthly consumer price inflation in Syria for June 2023 by consumption group (base year 2021 =100) |
|---|
| Table (2): Average Fuel Prices in Northwest Syria during June 2023 8 |
| Table (3): Average monthly wages in Syria during June 202311 |
| Table (4): Real Wages Monthly Growth in Syria in June 2023 |
| Table (5): Monthly wage gap from poverty lines in Syria during June 2023 13 |
| Table of Figures |
| Figure (1): Monthly inflation (M-o-M) of consumer prices in Syria during June 2023 6 |
| Figure (2): Change in the unofficial exchange rate of the SYP and the TL against the USD |
| during June 2023 |
| |
| during June 2023 |
| during June 2023 |

Acronyms and Abbreviations

AA Autonomous Administration

CPI Consumer Price Index
GoS Government of Syria

M-o-M Month on month

SCPR Syrian Center for Policy Research

SIG Syrian Interim Government

SSG Syrian Salvation Government

SYP Syrian Pound
TL Turkish Lira

USD United States Dollar

Y-o-Y Year on year

1. Inflation in Syria, June 2023

In June 2023, the general price index exhibited an annual inflation (Y-o-Y) of 85.5 per cent and a monthly inflation (M-o-M) of 3.9 per cent.

The various commodities and services group marked the highest monthly inflation rate at 6.4 per cent in June 2023. Men's hairdressing costs increased to approximately SYP 12,000 nationwide, and women's hairdressing costs increased to around SYP 17000.

The Communications group recorded a monthly inflation rate of 5.6 per cent, particularly in the SSG areas. Despite the stability of the mobile call rates in these areas, the depreciation of the Turkish lira against the US dollar led to a significant increase in its prices during this month¹.

The Household equipment, supplies and maintenance group recorded a high monthly inflation rate of 5.3 per cent in June 2023. The average price for bedroom sets (5 pieces with a double bed) reached approximately SYP 5.2 million nationwide, while the prices for single blankets (2 kg) reached around SYP 156000.

Table (1): Monthly consumer price inflation in Syria for June 2023 by consumption group (base year 2021 =100) and (inflation in percentages)

| (Sase year 2021 = 100) and (initiation in person larges) | | | | | | | | | | | |
|--|---|----------------------|-------|------|--|--|--|--|--|--|--|
| # | Group | Group May 2023 index | | | | | | | | | |
| | All commodities | 313.4 | 325.6 | 3.9% | | | | | | | |
| 1 | Food and non-alcoholic beverages | 311.5 | 321.2 | 3.1% | | | | | | | |
| 2 | Tobacco | 274.9 | 287.2 | 4.5% | | | | | | | |
| 3 | Clothes and shoes | 321.2 | 339.4 | 5.6% | | | | | | | |
| 4 | Housing, water, electricity, gas, and other fuel oils | 343.9 | 358.5 | 4.2% | | | | | | | |
| 5 | Household equipment, supplies and maintenance | 327.0 | 344.3 | 5.3% | | | | | | | |
| 6 | Health | 303.5 | 319.0 | 5.1% | | | | | | | |
| 7 | Transportation | 302.8 | 311.2 | 2.8% | | | | | | | |
| 8 | Communications | 232.8 | 245.9 | 5.6% | | | | | | | |
| 9 | Entertainment and culture | 310.1 | 325.9 | 5.1% | | | | | | | |
| 10 | Education | 274.2 | 281.7 | 2.7% | | | | | | | |
| 11+12 | Various commodities and services | 310.8 | 330.6 | 6.4% | | | | | | | |

Source: Syrian Center for Policy Research, Monthly consumer price survey in Syria 2023.

5

¹SSG areas rely on an international telecommunications operator named <u>e-Lux Mobile</u>, originates from Luxembourg. This operator determines call rates in US dollars or their equivalent in Turkish lira.

2. Inflation by Governorate

In June 2023, the governorates of Idleb and Aleppo marked the highest monthly inflation rates at 9 per cent and 11.2 per cent, respectively, while the governorate of Deir-Ezzor recorded the lowest inflation rates at 0.3 per cent.

The Syrian Interim Government (SIG) and the Syrian Salvation Government (SSG) areas led in monthly inflation (M-o-M) across all commodities and services in June, recording a rate of 1.8 per cent. Following closely, the Government of Syria (GoS) recorded a 3 per cent inflation, while the Autonomous Administration (AA) recorded a 1.7 per cent inflation.

12.0% 11.2% 10.0% 9.0% 8.0% 5.7% 6.0% 5.3% 4.6% 3.9% 3.7% 4.0% 3.3% 3.3% 3.3% 2.5% 2.2% 1.9% 1.5% 2.0% 0.3% 0.0% DeirEllor Pr. Sadda ALHasaken Lattakia Quneitra ldleb Alebbo Oatàà Homs Hama **Tatious**

Figure (1): Monthly inflation (M-o-M) of consumer prices in Syria during June 2023 (in percentages)

Source: Syrian Center for Policy Research, Monthly consumer price survey in Syria 2023.

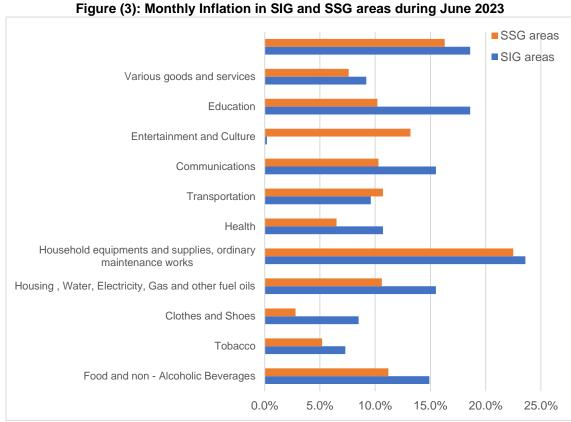
The Turkish lira (TL) exchange rate to the USD fell significantly in June 2023 by 13.2 per cent (monthly average). The Turkish lira amounted to TL 26.2 per dollar at the end of June 2023, compared to TL 21.3 in the month of its inception. The Syrian pound fell by 1.8 per cent, reaching a value of SYP 9025 per dollar at the end of June 2023, compared with SYP 8750 per USD at the beginning.

9025 9050 27.0 9000 26.0 8950 25.0 8900 24.0 8850 8800 23.0 8750 22.0 8700 21.0 8650 8600 20.0 3-Jun 5-Jun 7-Jun 9-Jun 11-Jun 13-Jun 15-Jun 17-Jun 19-Jun 21-Jun 23-Jun 25-Jun 27-Jun 29-Jun - change in the Syrian pound to US dollar exchange rete ---- change in the Turkish lira to US dollar exchange rete

Figure (2): Change in the unofficial exchange rate of the SYP and the TL against the USD during June 2023

Source: Syrian Center for Policy Research, Monthly consumer price survey in Syria 2023.

The Syrian northwestern areas were notably affected by the depreciation of the Turkish lira against the US dollar during June 2023. The monthly inflation rate in the SIG areas (rural Aleppo) reached 14.9 per cent in June 2023 compared to May 2023. In the SSG areas, it reached 11.2 per cent.



The impact was evident in the Housing, water, electricity, gas and other fuels group. Prices in this group rose by 23.6 per cent in the SIG areas and 22.5 per cent in the SSG areas. It is worth mentioning that the value of house rents in these areas is in US dollars or their equivalent in Turkish lira.

A crisis in fuel supply occurred in northwestern Syria during June 2023. The price per litre of European gasoline in the SIG areas increased to TL 28.7 and reached TL 28 in the SSG areas. The price per litre of refined heating diesel in the SIG areas reached TL 13.3, while it reached TL 15.7 in the SSG areas. Additionally, the cooking gas cylinder price in the SIG areas increased to TL 314 and reached TL 298.9 in the SSG areas.

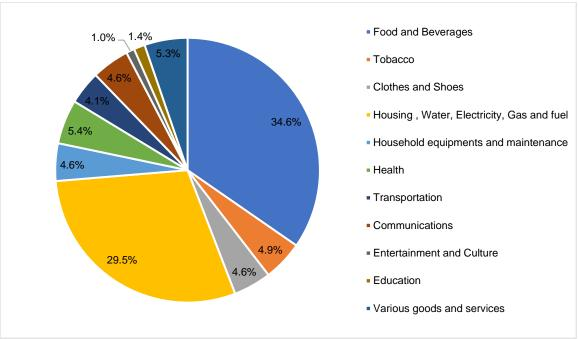
Table (2): Average Fuel Prices in Northwest Syria during June 2023 (Average Monthly Prices in Turkish Lira)

| (Attorage menting 1 mose in Farities = ma) | | | | | | | | | | | |
|--|---------|----------|-----------|-----------|-----------|--|--|--|--|--|--|
| ltem | Unit | SIG a | areas | SSG areas | | | | | | | |
| item | Oill | May 2023 | June 2023 | May 2023 | June 2023 | | | | | | |
| Cooking gas cylinders | 10 Kg | 277.6 | 314.0 | 263.8 | 298.9 | | | | | | |
| Refined diesel | 1 Liter | 11.2 | 13.3 | 13.9 | 15.7 | | | | | | |
| European gasoline | 1 Liter | 23.4 | 28.7 | 26.6 | 28.0 | | | | | | |

3. Contributors to Inflation

In June 2023, the Food and non-alcoholic beverages group² contributed significantly to the monthly inflation (M-o-M) with 3.9 per cent, making up 34.6 per cent of the total, followed by the Housing, water, electricity, gas, and other fuel oils group with a contribution of 29.5 per cent, trailed by the Health group at 5.4 per cent.

Figure (4): Contribution of major consumption groups to the monthly inflation rate (M-o-M) for June 2023 (in percentages)

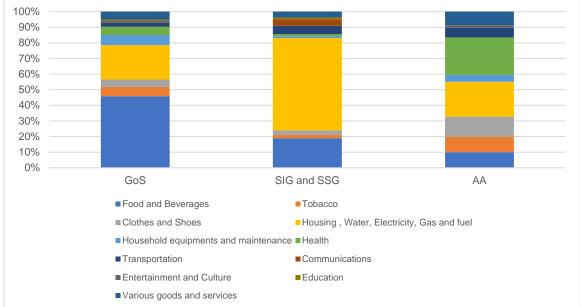


² The contribution rate to inflation means the percentage of the contribution of each consumption group to annual inflation, out of 100%.

In particular, the Food and non-alcoholic beverages group drove the monthly inflation of the AA areas in June 2023, contributing a substantial 43.3 per cent. It also likely had a noticeable effect on the monthly inflation of GoS areas, contributing 31.5 per cent, while the contribution in the SIG and SSG areas was low and recorded at 2.2 per cent.

The Housing, water, electricity, gas, and other fuel oils group played a dominant role in driving the monthly inflation of the SIG and the SSG areas in June 2023, contributing a significant 68.3 per cent, attributed to the sustained surge in housing demand and the rising costs of building materials, two months after the earthquake that struck areas of northern Syria in February 2023. The group also contributed 30.4 per cent to the monthly inflation of GoS areas, while its contribution was relatively weaker in the AA areas at 22 per cent.

Figure (5): Contribution of major consumption groups to the monthly inflation rate (M-o-M) for June 2023 by areas of control (in percentages) 100% 90%



4. Wages in Syria, June 2023

In June 2023, the average monthly wage in Syria stood at approximately SYP 291 thousand for a university-educated employee in the public sector at the start of their appointment. Wages in the private sector reached around SYP 455 thousand on average, while it counted at SYP 1.27 million in the civil sector.

Upon comparing wage levels between areas of control in Syria, it is evident that wages in both the public and private sectors in the SIG and the SSG areas are the highest, followed by wages in AA areas and the GoS areas. Furthermore, the wages in the public and private sectors were lower than in the civil sector, as wages in the private and public sectors were approximately 36 per cent and 23 per cent of the wages in the civil one within Syria, respectively.³

Table (3): Average monthly wages in Syria during June 2023 (SYP)

| , , , , , , , , , , , , , , , , , , , | GoS areas | SIG and SSG areas | AA areas | Whole of Syria |
|---------------------------------------|-----------|----------------------|-----------|----------------|
| A- Public sector workers | | | | - 7 |
| Staff wages (professor) | 224,232 | 4,023,051 | 1,545,000 | 883,064 |
| Staff wages (university-educated) | 103,838 | 1,033,583 | 530,000 | 290,534 |
| Staff wages (4th band) | 95,346 | 728,035 | 520,000 | 244,893 |
| B- Private sector workers | | | | |
| Company director salary | 1,072,046 | 3,000,527 | 1,230,000 | 1,325,981 |
| Shop worker salary | 346,028 | 1,010,714 | 518,033 | 454,935 |
| C- Civil sector workers | | | | |
| Staff wages (university-educated) | 688,626 | 3,520,170 | 2,254,622 | 1,268,409 |

Note: Employees' wages in the SSG areas are denominated in USD dollars or their equivalent in Turkish lira, and those in the SIG areas are paid in Turkish lira. The wage values in this table have been converted to the Syrian pound for comparison with other areas.

Source: Syrian Center for Policy Research, Monthly consumer price survey in Syria 2023.

The monthly inflation in June 2023 had a significant impact, leading to a decrease in the real wages of public sector workers⁴ in GoS areas by 2.9 per cent compared to June 2023. Similarly, the worker wages in AA areas decreased by 1.7 per cent, while wages in SSG and SIG areas decreased by 0.8 per cent during the month.

During June 2023, the purchasing power of wages for civil sector workers in GoS areas decreased by 0.8 per cent and by 1.3 per cent in AA areas compared to May 2023. Conversely, wages increased in SIG and SSG areas by 0.2 per cent. The real wages for private sector workers in AA areas increased by 7.4 per cent compared to May 2023 due to the increasing wages at current prices for private sector workers in AA areas during the month.

Table (4): Real Wages Monthly Growth in Syria in June 2023 (Percentage)

| | GoS areas | SIG and SSG areas | AA areas |
|------------------------|-----------|-------------------|----------|
| Public sector workers | -2.87% | -0.90% | -1.68% |
| Private sector workers | 0.83% | 1.02% | 7.37% |
| Civil sector workers | -0.75% | 0.21% | -1.33% |

³ Although the wages of civil sector workers in the GoS areas are relatively high compared to public and private sector wages, they are very low compared to the rest of the areas. It equates to 31 per cent of the wages of civil sector workers in the AA areas, and 20 per cent of the wages of civil sector workers in the SSG and SIG areas in June 2023.

⁴ Real wages were calculated by dividing nominal wages by the CPI index. For details see: ILO. (2010). <u>Global Wage</u> Report 2010-2011: Wage Policies in Times of Crisis.

5. Poverty Lines in Syria, June 2023

In June 2023, the abject poverty line for families,⁵ serving as an indicator of food insecurity, rose to SYP 1.29 million per month, marking an increase of SYP 43 thousand from May 2023. The lower poverty line increased by SYP 68 thousand from the previous month to reach 2.04 million, while the upper poverty line saw an SYP 94 thousand increase, reaching 2.8 million. The highest values for poverty lines were recorded in the governorates of Ar-Raqqa, Dara'a, Damascus, and Idleb, while As-Sweida recorded the lowest poverty lines in June 2023.

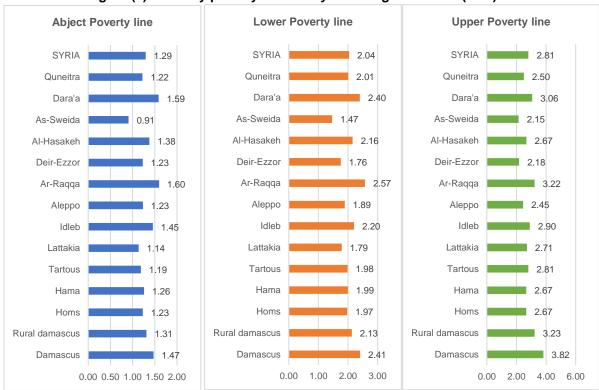


Figure (6): Monthly poverty lines in Syria during June 2023 (SYP)

Source: Syrian Center for Policy Research, Monthly consumer price survey in Syria 2023.

Comparing areas of control shows that AA areas ranked the highest in the abject and extreme poverty lines in June 2023, where the abject poverty line reached SYP 1.4 million, and the extreme poverty line reached SYP 2.16 million. Then comes the areas of the SIG and SSG, with an abject poverty line of SYP 1.30 million and an extreme poverty line exceeding SYP 1.98 million per month. Lastly, the GoS areas had an abject poverty line of SYP 1.24 million and an extreme poverty line above SYP 1.97 million. The GoS areas ranked highest in the upper poverty line in June 2023, where it reached SYP 2.72 million, Following were the areas of the AA, with an upper poverty line of SYP 2.69 million. Lastly, the SIG and SSG areas had an upper poverty line of SYP 2.59 million.

Comparing the wages in current prices and monthly poverty lines reveals that the wage gap⁶ increased by 77.6 per cent for a university-educated employee in the public sector, 65 per cent for a private sector worker, and 2 per cent for a civil sector worker from the abject poverty line at the Syria level in June 2023. Notably, wages of civil sector workers

⁵ The poverty lines (abject, lower and upper) were calculated by measuring the impact of inflation on the 2009 poverty lines.

⁶ Equals the relative difference between the monthly wage and the poverty line. ILO. For details see: <u>International Labour</u> Organization. (2013). Equal Pay – an introductory guide. Geneva.

in the SIG, the SSG and AA areas surpassed the abject poverty line by 171 per cent and 60 per cent, respectively. On the other hand, wages in the civil sector in the GoS areas were 44.6 per cent lower than the abject poverty line. The wage gap from the upper poverty line was 89.7 per cent for a university-educated employee in the public sector, 52.8 per cent for a worker in the private sector, and 54.9 per cent for a worker in the civil one, highlighting the elevated poverty levels, especially among public sector workers.

Table (5): Monthly wage gap from poverty lines in Syria during June 2023 (in percentages)

| () () () | <u>, , , , , , , , , , , , , , , , , , , </u> | | <u> </u> | |
|--|---|----------------------|----------|-------------------|
| | GoS areas | SIG and SSG areas | AA areas | Whole of Syria |
| A- Wage gap from the abject poverty line | | | | |
| University-educated employees in the public sector | -91.7% | -20.5% | -62.3% | -77.6% |
| Private sector worker | -72.2% | -22.3% | -63.2% | -64.9% |
| Civil sector worker | -44.6% | +170.6% | +60.3% | -2.0% |
| B- Wage gap from the lower poverty line | | | | |
| University-educated employees in the public sector | -94.7% | -47.9% | -75.4% | -85.7% |
| Private sector worker | -82.4% | -49.0% | -76.0% | -77.7% |
| Civil sector worker | -65.0% | +77.6% | +4.6% | -37.7% |
| C- Wage gap from the upper poverty line | | | | |
| University-educated employees in the public sector | -96.2% | -60.1% | -80.3% | -89.7% |
| Private sector worker | -60.6% | +15.9% | -54.2% | -52.8% |
| Civil sector worker | -74.7% | +35.9% | -16.0% | -54.9% |

Note: Negative (-) indicates a gap and positive (+) indicates excess.

Appendix

Appendix (1): Consumer Price Index in Syria by Major Consumption Groups in June 2023, (2021 = 100)

| | Damascus | Rural Damascus | Homs | Hama | Tartous | Lattakia | Idleb | Aleppo | Ar- Raqqa | Deir- Ezzor | Al- Hasakeh | As- Sweida | Dara'a | Quneitra | SYRIA |
|------------------------|----------|-------------------|------|------|---------|----------|-------|--------|--------------|----------------|----------------|---------------|--------|----------|-------|
| All commodities | 351 | 311 | 309 | 319 | 335 | 335 | 293 | 338 | 337 | 294 | 349 | 317 | 331 | 323 | 326 |
| Food and non-alcoholic | 331 | 320 | 331 | 328 | 327 | 342 | 285 | 334 | 293 | 306 | 379 | 319 | 341 | 328 | 321 |
| beverages | | | | | | | | | | | | | | | |
| Tobacco | 293 | 291 | 281 | 269 | 294 | 294 | 234 | 261 | 247 | 336 | 325 | 350 | 296 | 262 | 287 |
| Clothing and footwear | 304 | 314 | 283 | 396 | 367 | 416 | 332 | 346 | 493 | 332 | 388 | 436 | 291 | 254 | 339 |
| Housing, water, | 411 | 304 | 286 | 291 | 375 | 348 | 328 | 366 | 505 | 249 | 324 | 303 | 354 | 313 | 359 |
| electricity, gas, and | | | | | | | | | | | | | | | |
| other fuels | | | | | | | | | | | | | | | |
| Household equipment | 403 | 351 | 356 | 418 | 369 | 383 | 224 | 262 | 340 | 336 | 481 | 363 | 354 | 454 | 344 |
| and maintenance | | | | | | | | | | | | | | | |
| Health | 278 | 342 | 289 | 272 | 302 | 359 | 257 | 367 | 392 | 309 | 330 | 333 | 372 | 367 | 319 |
| Transportation | 315 | 295 | 323 | 343 | 279 | 318 | 328 | 330 | 252 | 297 | 390 | 306 | 315 | 314 | 311 |
| Communications | 234 | 236 | 233 | 232 | 235 | 236 | 267 | 257 | 245 | 238 | 246 | 227 | 229 | 225 | 246 |
| Culture and | 273 | 421 | 424 | 293 | 365 | 304 | 269 | 327 | 333 | 349 | 438 | 306 | 291 | 285 | 326 |
| entertainment | | | | | | | | | | | | | | | |
| Education | 278 | 259 | 272 | 244 | 331 | 306 | 271 | 276 | 360 | 259 | 264 | 269 | 254 | 227 | 282 |
| Various goods and | 332 | 337 | 298 | 386 | 403 | 313 | 289 | 353 | 291 | 293 | 271 | 342 | 279 | 416 | 331 |
| services | | | | | | | | | | | | | | | |



scpr-syria.org info@scpr-syria.org